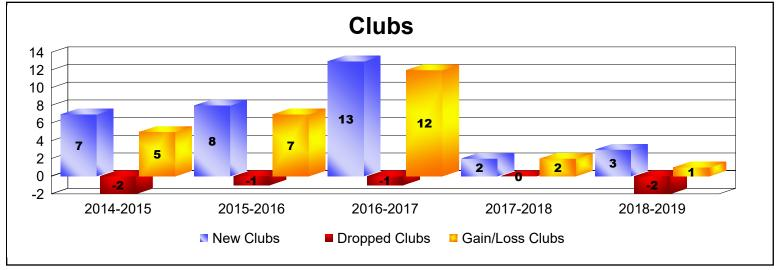
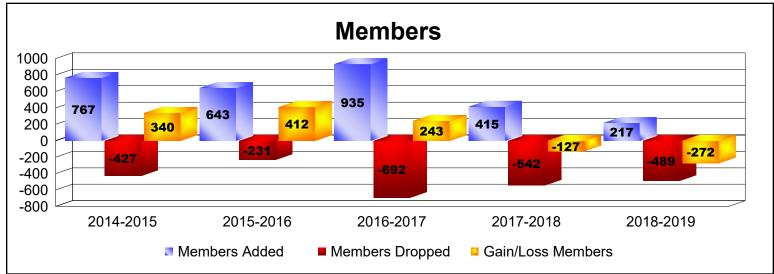
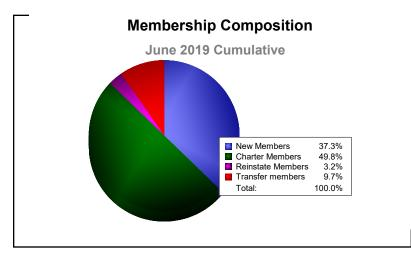
District 385

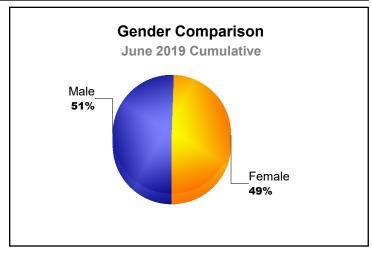
As of June 2019 Cumulative

Year	New Clubs	Dropped Clubs	Gain/ Loss Clubs	New Members	Charter Members	Reinstate Members	Transfer Members	Total Member Added	Total Members Dropped	Gain/ Loss Members
2014-2015	7	-2	5	464	284	7	12	767	-427	340
2015-2016	8	-1	7	361	253	13	16	643	-231	412
2016-2017	13	-1	12	468	429	20	18	935	-692	243
2017-2018	2	0	2	264	124	12	15	415	-542	-127
2018-2019	3	-2	1	81	108	7	21	217	-489	-272
Average	7	-1	5	328	240	12	16	595	-476	119









MBR0065 Page 1 of 1 10/23/2019 1:29:20PM